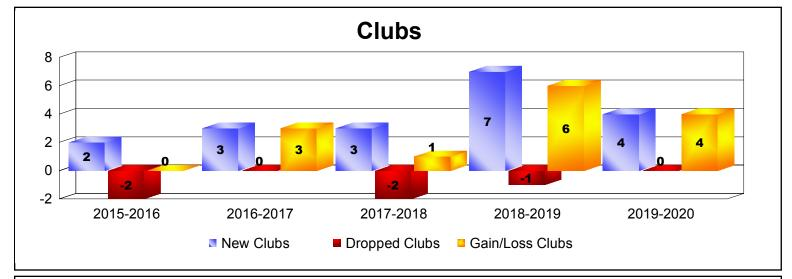
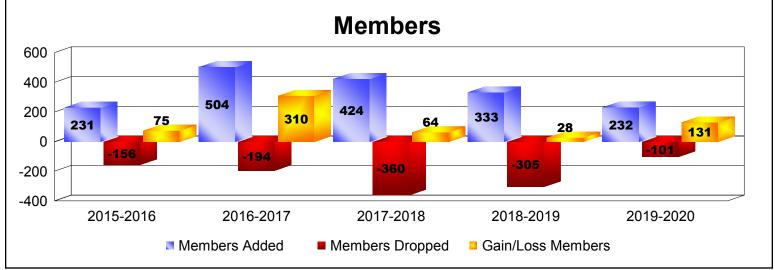
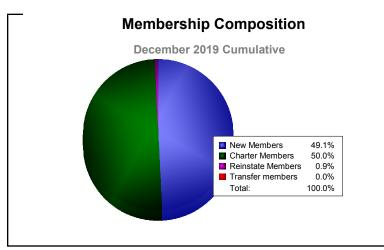
District D 6

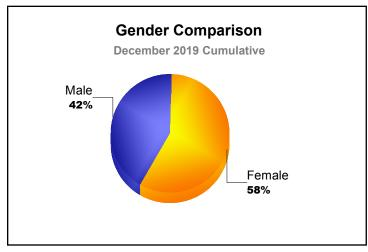
As of December 2019 Cumulative

Year	New Clubs	Dropped Clubs	Gain/ Loss Clubs	New Members	Charter Members	Reinstate Members	Transfer Members	Total Member Added	Total Members Dropped	Gain/ Loss Members
2015-2016	2	-2	0	180	46	5	0	231	-156	75
2016-2017	3	0	3	394	90	17	3	504	-194	310
2017-2018	3	-2	1	318	85	13	8	424	-360	64
2018-2019	7	-1	6	151	165	15	2	333	-305	28
2019-2020	4	0	4	114	116	2	0	232	-101	131
Average	4	-1	3	231	100	10	3	345	-223	122









MBR0065 Page 1 of 1 1/6/2020 4:35:50AM